Observation of Bell Inequality violation in B mesons

Apollo Go *

Department of Physics, National Central University Chung-Li, Taiwan Belle Collaboration

May 24, 2006

Abstract

A pair of $B^0 \bar{B}^0$ mesons from $\Upsilon(4S)$ decay exhibit EPR type non-local particle-antiparticle (flavor) correlation. It is possible to write down Bell Inequality (in the CHSH form: $S \leq 2$) to test the non-locality assumption of EPR. Using semileptonic B^0 decays of $\Upsilon(4S)$ at Belle experiment, a clear violation of Bell Inequality in particle-antiparticle correlation is observed:

 $S = 2.725 \pm 0.167_{\rm stat} \pm 0.092_{\rm syst}$

1 Introduction

In Quantum Mechanics (QM), a two-particle non-separable wavefunction lead to a puzzling non-local correlations. This was first pointed out by by Einstein, Podolski and Rosen (EPR) [1] in 1935 to challenge the completeness of QM. A simplified variant was give by David Bohm using spin correlations [2]:

$$|\psi\rangle = \frac{1}{\sqrt{2}} [|\uparrow\rangle_1 \otimes |\downarrow\rangle_2 - |\downarrow\rangle_1 \otimes |\uparrow\rangle_2]$$
(1)

where $|\uparrow\rangle_j$ ($|\downarrow\rangle_j$) describes the spin state of j^{th} particle (j=1,2) with spin up (down) respectively. Measurement of the state on one particle, undetermined prior to the measurement, predicts with certainty the outcome of the same state measurement on the second particle.

In 1964, J.S. Bell put EPR's locality principle into a testable form of an inequality (Bell Inequality) [3]. In 1969, Clauser, Holt, Shimony and Horne [4] translate the Bell Inequality for a pair of entangled photons with two polarization analyzers:

$$S = E(\alpha, \beta) - E(\alpha, \beta') + E(\alpha', \beta) + E(\alpha', \beta') \le 2$$
⁽²⁾

where α , α' and β , β' are the possible angle settings on the polarizers. $E(\alpha, \beta)$ is the correlation function of the polarization measurement outcome on both sides:

$$E(\alpha,\beta) = \int d\lambda \rho(\lambda)\mu(\alpha,\beta,\lambda) = \int d\lambda \rho(\lambda)\mu(\alpha,\lambda)\mu(\beta,\lambda)$$
(3)

where $\mu(\alpha, \lambda)$ is the polarization measurement outcome $(=\pm 1)$, determined by the local angle setting α and by a global hidden variable λ . $\rho(\lambda)$ is a (integrable) probability distribution. Note the important physical assumption that the result on one side does not depend on the setting of the other side, and vice-versa: $\mu(\alpha, \lambda)$ is independent of β . This is the locality condition in EPR. On the other hand, QM predicts $E(\alpha, \beta) = \cos(\alpha - \beta)$. In actual experiments, due to the finite efficiency of the detectors, one does not have access to $E(\alpha, \beta)$, only coincidence rates are measurable, such as $R_{++}(\alpha, \beta)$ for the

^{*}Corresponding email: apollo.go@cern.ch

(+1,+1) coincidence rate. Assuming that the set of detected events constitute a fair sample, one uses the normalized correlation function [5]

$$E_{R}(\alpha,\beta) = \frac{R_{++}(\alpha,\beta) + R_{--}(\alpha,\beta) - R_{+-}(\alpha,\beta) - R_{-+}(\alpha,\beta)}{R_{++}(\alpha,\beta) + R_{--}(\alpha,\beta) + R_{+-}(\alpha,\beta) + R_{-+}(\alpha,\beta)}.$$
(4)

For S, it suffice to consider the following one parameters set (θ) of settings: $\alpha = 0$, $\alpha' = 2\theta$, $\beta = \theta$ and $\beta' = 3\theta$. The Bell-CHSH inequality (2) then becomes:

$$S(\theta) = 3E_R(\theta) - E_R(3\theta) \le 2 \tag{5}$$

Fig. 1a shows the QM prediction of $S(\theta)$, there is a clear violation of the Bell-CHSH inequality over the entire range $0^{\circ} < \theta < 68.5^{\circ}$ and a maximal violation by a factor $\sqrt{2}$ for $\theta = 45^{\circ}$. Many experiments was performed, mostly in testing polarization or spin correlations [5, 6, 7]. It has never been tested with particle-antiparticle (flavor) correlation.

2 Bell tests with B mesons

The wafefunction of $\Upsilon(4S) \to B^0 \bar{B}^0$ has exactly the same formalism as the pair of photons (1):

$$|\psi\rangle = \frac{1}{\sqrt{2}} [|B^0\rangle_1 \otimes |\bar{B^0}\rangle_2 - |\bar{B^0}\rangle_1 \otimes |B^0\rangle_2] \tag{6}$$

A measurement of the flavor $(B^0 \text{ or } \bar{B^0})$ on one particle, undetermined prior to the measurement, will determine the flavor of the second particle at the same moment. Comparing to the photons, instead of choosing the polarizer's angle, one measure the flavor at different decay times, t_a and t_b , (the effect of mixing is the same as polarizer rotation [9]). The main difference being that B mesons decays which reduces coincidence rates [8], e.g.

$$R_{B^0 B^0}(t_a, t_b) = \frac{1}{4} e^{-2t'/\tau_B} e^{-\Delta t/\tau_B} \left(1 - e^{-\Delta t/\tau_B} \cos(\Delta m_d \Delta t) \right).$$
(7)

Accordingly the correlations function is:

$$E(t_a, t_b) = -e^{-2t'/\tau_B} e^{-\Delta t/\tau_B} \cos(\Delta m_d \Delta t)$$
(8)

where Δm_d is the $B^0 - \bar{B}^0$ mixing parameter, $\tau_B = \tau_{B_L^0} \approx \tau_{B_H^0} = 1.542 ps$ is the mean B^0 decay time, $t' = \min(t_a, t_b)$ and $\Delta t = |t_a - t_b|$. This damping makes it impossible to violate the Bell-CHSH inequality (Fig. 1b) [10]. However, if one normalizes the correlation function to the undecayed pair of B^0 (Eq. 4) [11], then the correlation function is exactly the same as the photon case and depends only on Δt :

$$E_R(\Delta t) = \cos(\Delta m_d \Delta t) \tag{9}$$

The Bell-CHSH Inequality becomes:

$$S(\Delta t) = 3E_R(\Delta t) - E_R(3\Delta t) \le 2 \tag{10}$$

Below $\Delta t \approx 1.7\tau_B = 2.62ps$, Bell Inequality is violated, just like in photon polarization (Fig. 1a) [9].

3 Experimental Method

This measurement is based on data sample of 78 fb^{-1} , corresponding to $80 \times 10^6 \Upsilon(4S) \rightarrow B\bar{B}$ decays collected at Belle detector at the KEKB asymmetric e^+e^- (3.5GeV+8GeV) collider in Japan [12]. Belle detector consists of a silicon vertex detector (SVD), a central drift chamber (CDC), an array of aerogel threshold Cherenkov counter (ACC), time-of-flight scintillator counters, a CsI(Tl) crystal electromagnetic calorimeter (ECL) located inside a superconducting solenoid magnet of 1.5T. An iron flux-return yoke outside the coil is instrumented to detect K_L^0 and to identify muons (KLM) [13].

We determine the flavor of one neutral B meson by reconstructing $B^0 \to D^{*-}l^+\nu$ and $\bar{B}^0 \to D^{*+}l^-\nu$ decays where l^{\pm} denotes lepton (muon or electron). The flavor the other neutral B meson by lepton tagging. Because the B mesons are almost at rest and the boost of the asymmetric collider, Δt is proportional to the decay vertexes differences in z (beam) direction: $\Delta t \approx \Delta z/\beta \gamma c$ where β and γ are the Lorentz boost factor.

3.1 $B^0 \rightarrow D^{*-} l^+ \nu$ Reconstruction

The decay chains $B^0 \to D^{*-}l^+\nu, D^{*-} \to \overline{D}{}^0\pi^-$ with $\overline{D}{}^0 \to K^+\pi^-, \overline{D}{}^0 \to K^+\pi^-\pi^0$ and $\overline{D}{}^0 \to K^+\pi^+\pi^-\pi^0$ (and their charge conjugate modes, same thereafter) were selected.

All charge tracks must have at least one two-dimensional SVD hits and radial impact parameter |dr| < 0.2 cm. In addition, we require that p > 0.2 GeV/c for tracks in $\overline{D}^0 \to K^+\pi^-\pi^+$ channel. Charged kaons are identified by combining information of the TOF, ACC and dE/dx measurements in the CDC. π^0 candidate must have mass within 0.011 GeV/c^2 of the π^0 nominal mass and momentum greater than $0.2 \ GeV/c$. The photons from $\pi^0 \to \gamma\gamma$ decays must have energy greater than 80 MeV/c.

 \overline{D}^0 candidate are selected with $|M_{K\pi(K\pi\pi\pi)} - M_{D^0}| < 13 MeV/c^2$ for $K^+\pi^-, K^+\pi^-\pi^+\pi^-$ channels. For $K^+\pi^-\pi^0$ channel, a cut of $-37 MeV/c^2 < (M_{K\pi(K3\pi)} - M_{D^0}) < 23 MeV/c^2$ where $M_{D^0} = 1.865 GeV/c^2$ was applied. Also, the π^0 with largest Dalitz weight > 10 was selected to reduce the combinatorial background.

 D^{*-} is reconstructed by combining \overline{D}^0 and a low momentum pion. These pion track is re-fitted to the B^0 vertex to improve D^* mass resolution. The cut $0.1444 GeV/c^2 < (M_{D^0\pi_s} - M_{D^0}) < 0.1464 GeV/c^2$ is applied. In addition, center-of-mass (CMS) momentum $P^*_{D^*} > 2.6 GeV/c$ is rejected since it is beyond the kinematic limit for B meson decays.

Electrons and muons are with opposite charge to the D^{*-} candidate. Electron identification is based on a combination of CDC dE/dx information, the ACC response, and energy deposit on ECL. Muons are identified by comparing information from the KLM to extrapolated charged particle trajectory. Their momentum are between 1.4 and 2.4 GeV/c in CMS.

 $B^0 \to D^{*-}l^+\nu$ are selected by combining D^{*-} candidate with muon or electron. The B^0 vertex fit must have χ^2 per degree of freedom less than 50 and the fit error less than 100 μm . The angle in CMS between them greater than 90 degrees. In addition, they must satisfy $E_B^* - E_{D^*l}^* - |p_B^*|^2 - |p_{D^*l}^*|^2 + 2|p_B^*||p_{D^*l}^*|\cos(\theta_{B,D^*l}) = M_{\nu} \approx 0$ where $\cos(\theta_{B,D^*l})$ is the angle between p_B^* and $p_{D^*l}^*$. A cut $\cos(\theta_{B,D^*l}) < 1.1$ was imposed. A cut on $\cos(\theta_{B,D^*l'}) > 1.1$ was applied where l' is the lepton with momentum reversed. This cut is intended for later for background subtraction [15].

3.2 Flavor tagging

All other tracks not belonging the above $B^0 \to D^{*-}l^+\nu$ selection were used for identifying the flavor of the second B^0 . A multidimensional likelihood method is used and explained in detail in [14]. For each flavor decision, we assign a quantity r, which is a MC-determined flavor-tagging dilution factor from 0 to 1. We select events high purity (r > 0.875). Only lepton tagging sample were used to further increase tagging purity. The vertex fit must have χ^2 per degree of freedom less than 50 and the fit error less than $140\mu m$.

4 Background

Three types of background have been considered: Continuum, Fake D^* and wrong D^* -lepton combination. 4.6 fb^{-1} off resonance data were used for continuum background estimation. No event passed the selection. It can be neglected.

Since D^{*-} is reconstructed from $\overline{D}^0\pi^-$ and \overline{D}^0 from $K^+\pi^-$, $K^+\pi^-\pi^0$ and $K^+\pi^+\pi^-\pi^0$ decay chains, any fake D^0 reconstruction will contribute to the Fake D^* background. We use the sideband of

$$0.1560 GeV/c^2 < (M_{D^0\pi_s} - M_{D^0}) < 0.1640 GeV/c^2$$

to estimate and subtract the number of events under the signal peak (Fig. 2). It is small and has small impact on the value of S.

The uncorrelated $D^* - l$ background are mainly due to the reconstruction of a true D^* from one B^0 with a lepton from the other B^0 with a smaller fraction from Charm decay leptons or fake leptons. We reverse the lepton momentum vector (l') in the CMS and select events where the variable $\cos(\theta_{B,D^*l'}) < 1.1$. This is to reject correlated D^*l pair while selecting events with no angular correlation and is used in the background subtraction.

source	error
Fake D^*	0.005
uncor. D^*l	0.030
lepton momentum	0.060
mistag cut	0.030
Particle ID	0.028
Vertices Quality	0.023
remaining cuts	0.042
total	0.092

Table 1: Systematic Error

After event selection and backgrounds subtraction, we are left with 3186 events. These events are separated into same flavor (SF) (Fig. 5a) and opposite flavor (OF) samples (Fig. 5b). Both the correlation function $E_R(\Delta t)$ and $S(\Delta t)$ can be formed (Fig. 3). A clear violation of Bell Inequality can be seen at $\Delta t = (2 \pm 0.5)ps$:

 $S = 2.725 \pm 0.167_{stat},$

5 Systematic Error

Table 1 contains the summary of the estimated systematic error. The systematic errors for fake D^* and uncorrelated D^*l is estimated from the statistical error, with a 2σ variation, of the number of events used in the background subtraction. The rest are estimated by varying the cut parameters by around 20% (larger than expected variation) from its nominal value.

In summary, the final result for S at $\Delta t = (2 \pm 0.5)ps$ is

$$S(2 \pm 0.5ps) = 2.725 \pm 0.167_{\text{stat}} \pm 0.092_{\text{syst}}$$

which violates Bell Inequality by over 3σ .

6 Comparison with Quantum Mechanics Predictions

In addition to the violation of Bell Inequality, we can compare the result with the QM prediction. We use monte-carlo (MC) simulation to generate $B^0\bar{B}^0$ pair decays according to QM correlation and folded with detector resolutions and efficiencies. Three types of MC events were generated: $B^0 \to D^* l\nu$ (signal), $B^0 \to D^{**} l\nu$ (it has mixing, considered as signal) and $B^{\pm} \to D^{0**} l\nu$ (background). We fit these three MC channels to the data (Fig. 4) which gives 3.8% of B^{\pm} background and 4.5% of $B^0 \to D^{**} l\nu$. Finally, we plot OS, SF, E_R and S for data and for MC (Fig. 5). Data and MC fits remarkably well, indicating a good agreement between data and QM prediction.

7 Conclusion

Bell Inequality is a very powerful test on local hidden variable theories. It has never been tested in particleantiparticle correlation using massive elementary particles. We measure the Bell-CHSH inequality using semileptonic B^0 decays. A violation greater than 3σ is observed. MC simulations confirm that the result is consistent with QM predictions. This result will be further improved with the $140 f b^{-1}$ data sample.

References

[1] A. Einstein, B. Podolsky, N. Rosen, Phys. Rev. 47, 777-780 (1935).

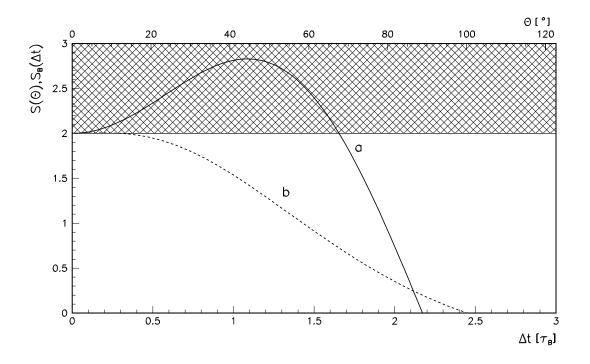


Figure 1: Bell-CHSH Inequality S for Photon in a singlet state (a) and $\Upsilon(4S) \to B^0 \overline{B^0}$ with (b) and without (a) re-normalized decay probability. The shaded area violates Bell Inequality.

- [2] D. Bohm, (Prentice Hall, Englewood Cliffs, NJ, 1951), pp. 614-622.
- [3] J. S. Bell, Physics 1, 195-200 (1964).
- [4] J.F. Clauser, M.A. Horne, A. Shimony, and R.A. Holt, Phys. Rev. Lett. 23, 880-884 (1969).
- [5] A. Aspect, P. Grangier, & G. Roger, Phys. Rev. Lett. 47, 460-463 (1981); A. Aspect, J. Dalibard & G. Roger, Phys. Rev. Lett. 49 (2), 91-94 (1982);
- [6] M. Lamehi-Rachti, W. Mittig, Phys. Rev. **D14**, 2453 (1974).
- [7] M.A. Rowe et. al., Nature **409**, 791 (2001).
- [8] A. Go et.al., (CPLEAR Collaboration), Phys. Lett. B 422, 339-348 (1998).
- [9] N. Gisin and A. Go, Am. J. Phys. **69** (3), 264-270 (2001).
- [10] G.C. Ghiralrdi, R. Grassi, R. Ragazzon, The DAΦNE Physics Handbook, ed. L. Maiani et al, (1992) pp. 283-293.
- [11] M. Fehrs, Ph.D. thesis, Boston University, (1973), pp. 77-87.
- [12] S. Kurokawa and E. Kikutani, Nucl. Instr. Meth., A499 1 (2003)
- [13] A. Abashian et.al. (Belle Collaboration), Nucl. Instr. Meth. A479, 117 (2002)
- [14] K. Abe et. al. (Belle Collaboration), Phys. Rev. Lett. 87, 091802 (2001). K. Abe et. al. (Belle Collaboration, Phys. Rev. D66, 032007 (2002).
- [15] K. Hara et. al., (Belle Collaboration), Phys. Rev. Lett. 89, 251803 (2002).

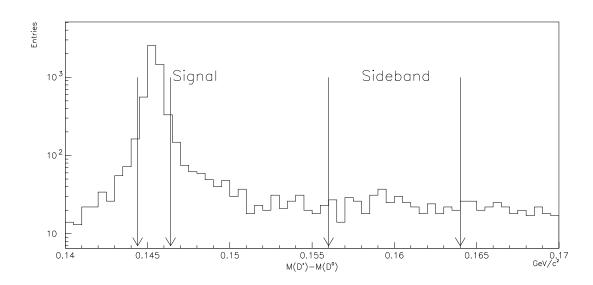


Figure 2: Fake D^* background estimation: the signal and sideband region are shown. Notice the logarithmic scale.

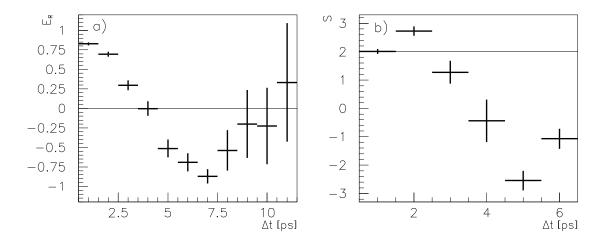


Figure 3: Correlation function E_R (a) and Bell Inequality S (b) after event selection and background subtraction.

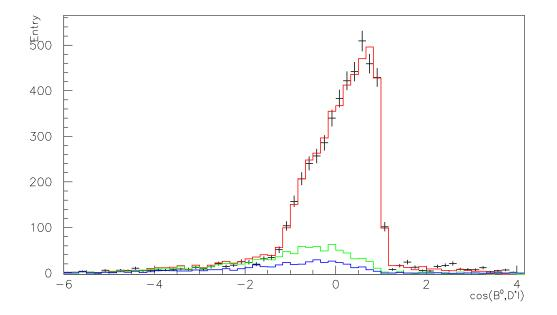


Figure 4: Background level determination from MC $B^{\pm}(D^{**})$ (bottom histogram), $B^{0}(D^{**}) + B^{\pm}(D^{**})$ (middle) and total (top) fitted to the data (cross).

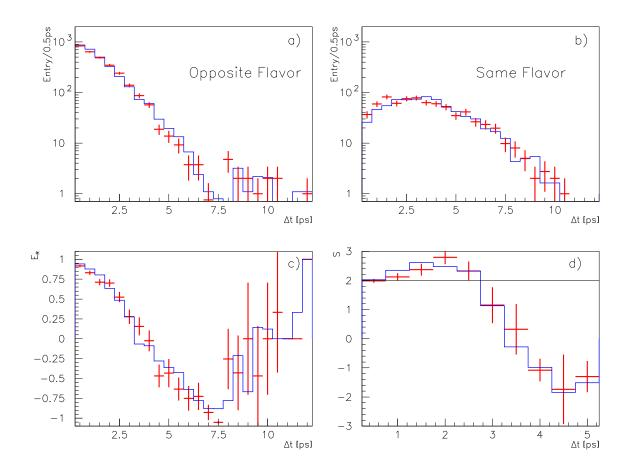


Figure 5: Data (crosses) and QM prediction (histogram) for Opposite Flavor (a), Same Flavor (b), E_R (c) and S (d).